









Result Update Presentation Q1 FY2016









Safe Harbor



This presentation and the accompanying slides (the "Presentation"), which have been prepared by NOCIL Limited (the "Company"), have been prepared solely for information purposes and do not constitute any offer, recommendation or invitation to purchase or subscribe for any securities, and shall not form the basis or be relied on in connection with any contract or binding commitment what so ever. No offering of securities of the Company will be made except by means of a statutory offering document containing detailed information about the Company.

This Presentation has been prepared by the Company based on information and data which the Company considers reliable, but the Company makes no representation or warranty, express or implied, whatsoever, and no reliance shall be placed on, the truth, accuracy, completeness, fairness and reasonableness of the contents of this Presentation. This Presentation may not be all inclusive and may not contain all of the information that you may consider material. Any liability in respect of the contents of, or any omission from, this Presentation is expressly excluded.

Certain matters discussed in this Presentation may contain statements regarding the Company's market opportunity and business prospects that are individually and collectively forward-looking statements. Such forward-looking statements are not guarantees of future performance and are subject to known and unknown risks, uncertainties and assumptions that are difficult to predict. These risks and uncertainties include, but are not limited to, the performance of the Indian economy and of the economies of various international markets, the performance of the industry in India and world-wide, competition, the company's ability to successfully implement its strategy, the Company's future levels of growth and expansion, technological implementation, changes and advancements, changes in revenue, income or cash flows, the Company's market preferences and its exposure to market risks, as well as other risks. The Company's actual results, levels of activity, performance or achievements could differ materially and adversely from results expressed in or implied by this Presentation. The Company assumes no obligation to update any forward-looking information contained in this Presentation. Any forward-looking statements and projections made by third parties included in this Presentation are not adopted by the Company and the Company is not responsible for such third party statements and projections.



NOCIL in a Snapshot.....



- > Part of **Arvind Mafatlal Group**
- Largest Rubber Chemical Manufacturer in India
- Expertise in Rubber Chemical Business over 4 decades
- State of the Art Innovative & Sustainable Competitive Technologies
- Wide range of Rubber Chemicals to suit the customer needs
- Long Term Business Relationships with Major Tyre Companies
- Strong Marketing & Distribution Service Network
- > Accredited with **Quality Certificates** under **Total Quality Management**



Key Strengths

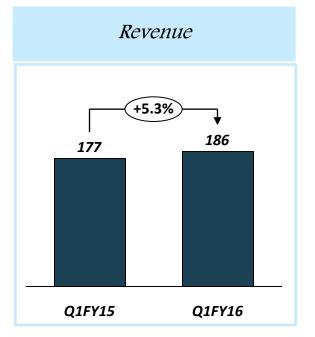


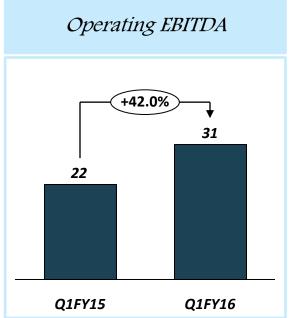


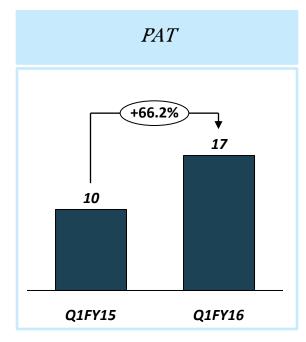


Financial Highlights









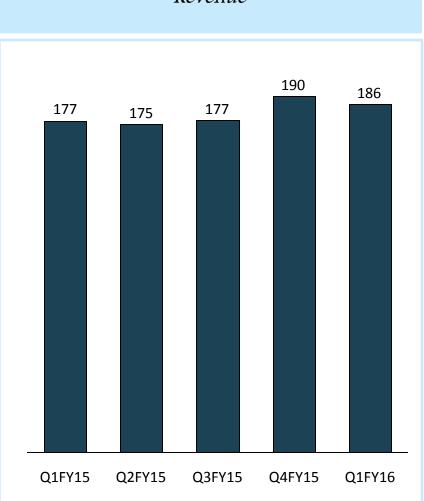
- Net Revenue of Rs. 186 crores in Q1FY16 compared to Rs. 177 crores same quarter previous year; growth of 5.3%
- Operating EBITDA for the quarter is Rs. 31 crores as against Rs. 22 crores y-o-y growth of 42%
- Operating EBITDA margin has improved to 16.6% from 12.3% mainly due to operating efficiencies
- Net Profit is Rs.17 crores compared to Rs. 10 crores same quarter previous year increased by 66.2% on y-o-y basis

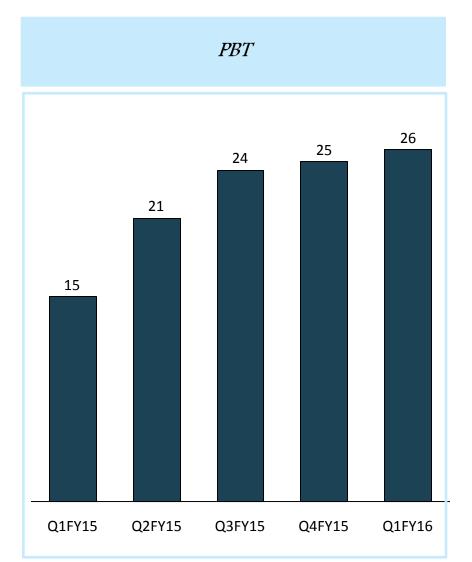


Sustainable Operations



Revenue 190 186

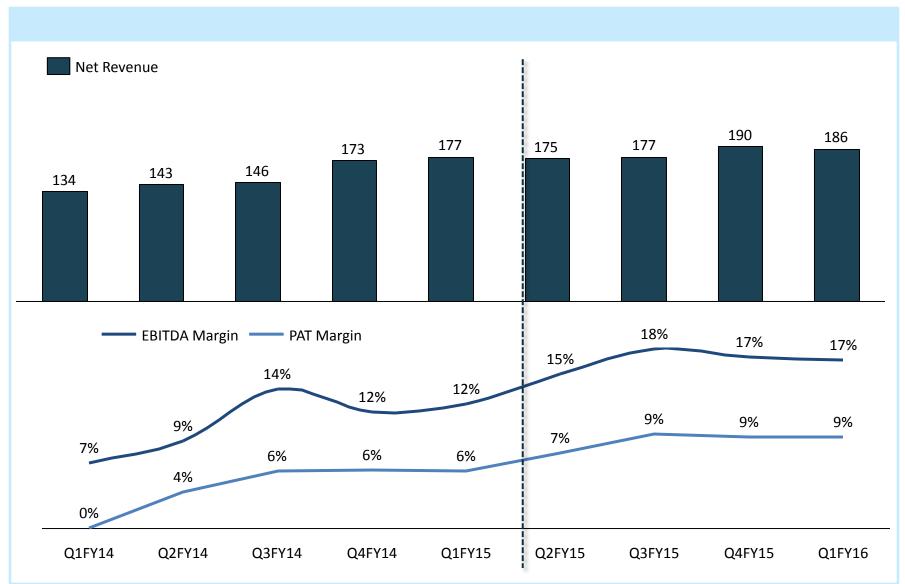






Operating Leverage Playing Out







Profit & Loss Statement



Rs. In Crores	Q1FY16	Q1FY15	Y-o-Y	FY15
Revenue from Operations	186	177	5.3%	719
Raw Material	102	104		389
Employee Expenses	14	12		50
Other Operating Expenses	39	40		167
Operating EBITDA	31	22	42.0%	113
EBITDA Margin	16.61%	12.32%		15.76%
Depreciation	3	3		15
Other Income	2	1		4
EBIT	29	19	50.7%	103
EBIT Margin	15.66%	10.94%		14.29%
Interest	3	4		17
Profit Before Tax	26	15		86
Tax	9	5		29
Net Profit	17	10	66.2%	57
Net Profit Margin	9.00%	5.70%		7.94%



Balance Sheet



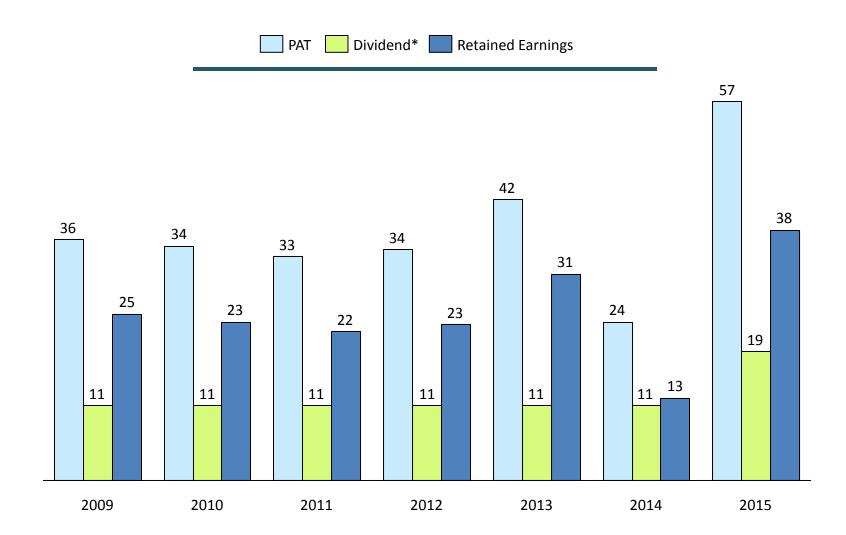
Rs. In Crores	FY15	FY14
Shareholder's Fund	414	376
Share capital	161	161
Reserves & Surplus	253	215
Non-current liabilities	105	122
Long term borrowings	51	72
Deferred Tax liabilities (net)	41	39
Other Long term liabilities	13	11
Current liabilities	238	238
Short term borrowings	75	59
Trade payables	89	124
Other current liabilities	74	55
Total Liabilities	757	736

Rs. In Crores	FY15	FY14
Non-current assets	380	398
Fixed assets (inc. CWIP)	297	305
Non-current Investments	47	47
Other Non-current assets	36	46
Current assets	377	338
Inventories	188	160
Trade receivables	167	148
Cash and bank balances	5	15
Short term loan and advances	17	15
Other current assets	0	0
Total Assets	757	736



Consistent Dividend Record









For further information, please contact:

Company:	Investor Relations Advisors:
NOCIL Ltd. CIN: L99999MH1961PLC012003 Mr. P.Srinivasan - CFO finance@nocil.com	Strategic Growth Advisors Pvt. Ltd. CIN: U74140MH2010PTC204285 Ms. Payal Dave / Ms. Neha Shroff dpayal@sgapl.net / sneha@sgapl.net
http://www.nocil.com/	www.sgapl.net